Analysis of side effects of chemotheraphy treatment for cancer patients using Neutrosophic cognitive graphs (NCG)

Dr.Ashit Kumar Dutta

Associate Professor, Department of Computer Science, Alquwayiya College of Science and Humanities-Shaqra University, Shaqra, Saudi Arabia.

Abstract

Cancer is considered as a most dangerous disease in the world. The research shows that there is no medicine to cure the disease. Chemotherapy is one of the treatments to prolong the patient life time but the side effects cause more problems for the patient. Cognitive maps discovered many solutions for the complex problems. Neutrosophic cognitive graphs (NCG) are the advanced techniques deduced from cognitive maps efficiently draw a way to find hidden side effects and problem faced by a cancer patient having chemotherapy treatment.

Introduction

Cancer is a chronic disease, alters the body cell and cause more damage to the organs. It is the cause of premature death around the world as per the World health organization data. There is no cure for the disease as it affects the active cell and mutate as a cancerous cell.[9] Chemotherapy is the treatment for all types of cancer. It is a type of chemical supplied to the body system through the vein contrast to the radiation therapy which was most dangerous and difficult to the patient because of radiation.[11][12][15] Chemotherapy treats the patients in a way by deactivating the cancerous cell. During the course of treatment, it damages other active human cell which supplies energy to the body system. The side effects of chemotherapy are most painful for the patients.[13][14][16] The research base is to analyze the side effects caused by chemotherapy. It employs the modern technology called NCG to frame a pattern hidden in the data collected from the patient.

Cognitive maps are also called as mental maps devised by a political scientist Robert Axelrod in the year 1976 to find the characteristics of an object in the group of object and deploys it for the final solution.[1][2][3][5] NCG is based on cognitive maps and fuzzy cognitive maps provide solution for many real time problems. It has four states [-1, 0, 1, I] instead of having two states like Boolean logic.-1, 0 and 1 are normal states to indicate out of range, not present and present. I is the new state used to indicate the indeterminant value present in the data..[4][6][7] The indeterminant value used to evaluate the data with a customized constraint to find the hidden pattern in the data [7][8]

The figure 1.1, 1.2 and 1.3 shows the side effects of the chemotherapy. The research has formulated a common set of side effects of chemotherapy and presented the same to the patients for the collection of data. The purpose of this research is to reveal the indeterminancy found in the data.

Review of Literature

Geetha lakshmi et.al., proposed a research on neutrosophic cognitive graphs(NCG) and analyzed problems faced by IT professionals in a particular region in India. They gave general information about the preliminaries found in Neutrosophic cognitive maps (NCM). They have made the analysis by having a collection of problems faced by IT professionals.

Surpati pramanik and sourendranath chakrabarti have employed NCM to analyze problems of construction workers in the particular region in india. They have analyzed the effect of instantaneous state vectors on neutrosophic adjency matrix. Calefariu et.al., proposed a neutrosophic model for the investment plan and they have analyzed various factors and specialist report and prepared a model for the future prediction for the customers.

Tahir Guerram et.al., proposed a qualitative model to solve complex problem using NCM and they have made analysis with some real time issues using their model. The research had revealed some insights of NCM.

Kalaichelvi and Gomathy have made a research based on NCM and analyzed the problems faced by the female students during their studies. The analysis comprises problems like changes on routine study hours and lack of concentration in studies.

Albert William et.al., have made a study using NCM on the risk factors of breast cancer. They have analyzed problems like radiation exposure, increasing age and obesity.

Research Methodology

The research has two parts; first part evaluates the physical and mental side effects data collected from the patients. The evaluation process will take product of a dynamic state of a common side effect with the neutrosophic matrix contains the patient data. The neutrosophic matrix has normalized value of patient data. It has only [-1,0,1,I]. The iteration of product process continues until the previous and current results are same. The first part will help to find the interdependency inside the data. The second part will map the physical and mental side effects by applying the product iteration.

Result and Discussion

The following neutrosophic matrix shows the normalized value of patient data. A number of 100 cancer patients had approached to supply the physical and mental side effects data. For the normalization process, the specialists in the chemotherapy field were approached to get the data in the clear form to perform the analysis process.

NM(C) is the conclusion matrix collected from the cancer specialist. A dynamic state vector S1 [1 0 0 0 0 0 0] and S2 [1 0 0 0 0] were applied on NM(P) and NM (M) and the research arrived with S1. NM (P) = [I I I 1 I 1 1] and S2. NM (M) = [0 I 1 1]. The result shows when A1 is 1 then A4, A6 and A7 also 1 and When B1 is 1 then B3 and B4 are also 1.

The second part of the research is used to map the NM(P) & NM(M) and NM(M) & NM(C). The figure 4.1 and 4.2 represents the mapping of Physical and Mental side effects and Mental and Conclusion.

The product iteration applied on the matrices and arrived with [1 I I 1 0 0 1] and [I 1 I 1] and [I 1 I 1] and [I 1]. The result shows the physical side effects fatigue, Diarrhea & Constipation and fast track menopause are interconnected and cause more damage to the patient. Hair loss and Blood clotting are indeterminant. Depression and Frustration are damaging factors of patient and Stress and Loneliness being indeterminant. The second part shows the Depression and Frustration leads the patient to die early comparing to remaining side effects mentioned in the research.

Conclusion

The NCG is the useful concept to handle the complex data analysis. The research has employed the concept to evaluate the side effects of chemotherapy and found the important factors causing damage to the patient. It is clear that the patient suffers a lot from mental side effects come from the physical side effects. The mapping shows the side effects are interdependent to each other. The next level of NCG will be more useful in the data analysis.

Table 4.1: Physical and Mental Side effects and conclusion

A1-Fatigue	B1-Stress	C1-Suicide
A2-Hair loss	B2-Depression	C2-Death
A3-Blood clotting	B3-Loneliness	
A4-Diarrhea & Constipation	B4-Frustration	
A5-Kidney & Bladder		
A6-Effects on sexual organs &		
sexuality		
A7-Fast tracked menopause		
Ť		

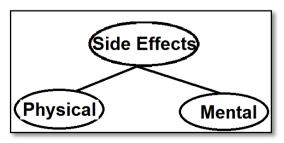


Figure 1.1: Types of Side Effects

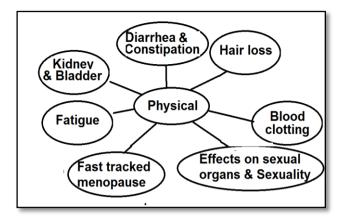


Figure 1.2: Physical Side Effects

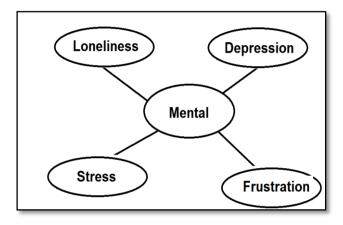


Figure 1.3: Mental Side Effects

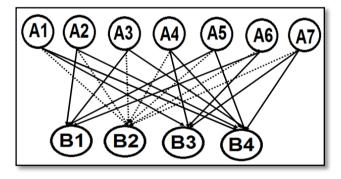


Figure 4.2: Neutrosophic mapping of NM(P) and NM(M)

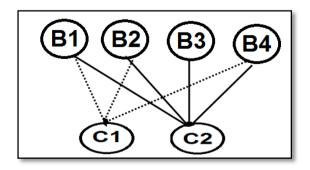


Figure 4.3: Neutrosophic mapping of NM(M) and NM(C)

References

- [1] M.Geetha Lakshmi, A.Rajkumar and N.Jose Parvin Praveena,"A study on problems faced by chennai IT professional using neutrosophic cognitive maps", IJATER, Vol.2, Iss.4, July 2012, Pages: 38-42.
- [2] Surapati pramanik and Sourendranath chackrabarti, "A study on problems of construction workers in west Bengal based on Neutrosophic cognitive maps", IJIRSET Vol.2, Iss.11,Nov. 2013
- [3] Calefariu.E, Boscoianu.M, Smarandache.F, Buda.T," Neutrosophic modeling of investment architectures", Transactions Tech. publications, Switzerland, Vol. 657 (2014), Pages: 1011-1015.
- [4] Tahir Guerram, Ramdane Maamri, Zaidi Sahnoun and Salim Merazga, "A tool for casual reasoning on complex systems", IJCSI Vol.7, Iss. 6, Nov 2010. PP 120-125.
- [5] Kalaichelvi and Gomathy, "Application of neutrosophic cognitive maps in the analysis of the problems faced by girl students who got married during the period of study", Int. J. of Mathematical Sciences and Applications, Vol.1, No.3, Sep 2011.
- [6] Albert William, Victor Devadoss and Janet Sheeba, "A study on Neutrosophic cognitive maps (NCMs)by analyzing the Risk Factors of Breast Cancer", IJSER Vol.4, Iss. 2, Feb. 2013.
- [7] W.B.V. Kandasamy, F. Smarandache, "Basic Neutros -ophic algebraic structures and their application to fuzzy and neutrosophic models".
- [8] W.B.V. Kandasamy, F.Smarandache, "Fuzzy cognitive maps and neutrosophic cognitive maps", Xiquan, Phoenix, 2003.
- [9] Parul singh and Abhishek singh, "Ocular adverse effects of Anti-cancer chemotheraphy", Journal of cancer therapeutics and research, 2012, 1:5.
- [10] Ostrow S, Hahn D, Wiernik PH and Richards RD, " Ophthalmologic toxicity after cisdichloradiammine platinum(II) theraphy", Cancer Treat. Rep. 1978, 62:1591-4
- [11] Imperia Ps, Lazarus HM and Lass JH, "Ocular complications of systemic cancer chemotheraphy", Surv. Opthalmol 1989: 34: 209-30.
- [12] Al-Tweigeri T, Nabholtz JM and Mackey JR, "Ocular toxicity and cancer chemotheraphy-A review", Cancer 1996: 78: 1359-73.
- [13] Kende G, Sirklin SR Thomas PR and Freeman AI," Blurring of vision: a previously un described complication and cyclophosphemide theraphy", cancer. 1979:44:69-71
- [14] Reesal RT, Bajramovic H, Mai F," Anticipatory nausea and vomiting: A form of chemotheraphy phobia?", cancer. Journal of psychiatry, 1990 Feb: 35(1) 80-82.
- [15] Cohen RE, Blonchard EB, Ruckdeschel JC, Smolen RC," Prevalence and correlates of post treatment and anticipatory nausea and vomiting in cancer chemotheraphy", J. Psychosom Res. 1986: 30(b): 643-654.
- [16] Van komen RW, Redd WH,"Personality factors associated with anticipatory nausea / vomiting in

- patients receiving cancer chemotheraphy", Health psycho. 1985:4(3): 189-202.
- [17] A.Cull, "Behavioural factors influencing the development and expression of chemotheraphy induced side effects: a discussion of a paper by Dr.Gary morrow", Br.J.Cancer Suppl. Dec 1992, 19: 562-563.